

GETTING THROUGH THE DIGITAL DOOR Zoom For iPhones and iPads











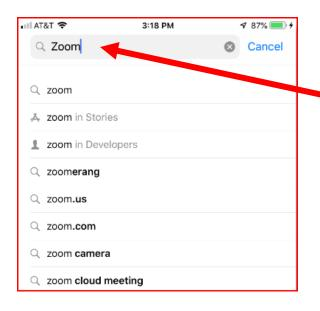
The **Getting Through the Digital Door program** has been made possible by the following funders



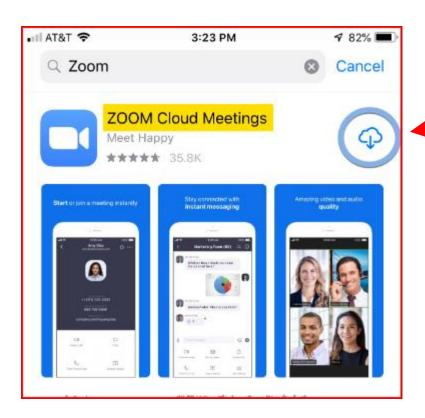


ZOOM FOR IPHONES AND IPADS





After you click on the **APP STORE BUTTON** you will then do a search for **ZOOM**.

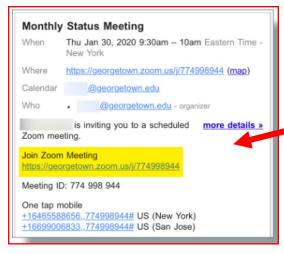


Once you have found the **ZOOM** download it with the **GET IT BUTTON.**



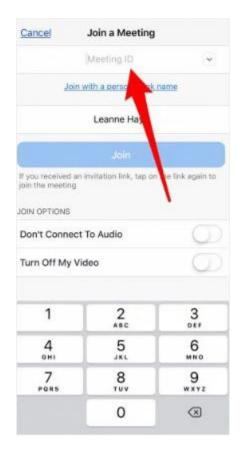
You will see the **ZOOM** app being downloaded.



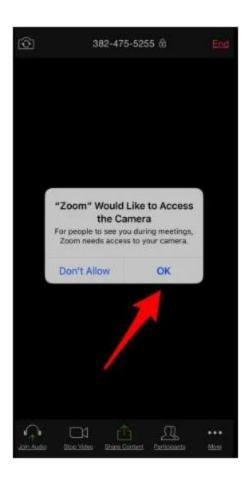


Once the **ZOOM** app is installed you will find the button on the screen with the other apps.

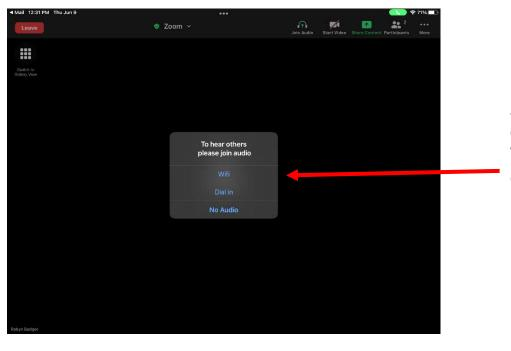
Once the **ZOOM** app is loaded you can then take zoom calls in your emails. You just have to click on the **link**.



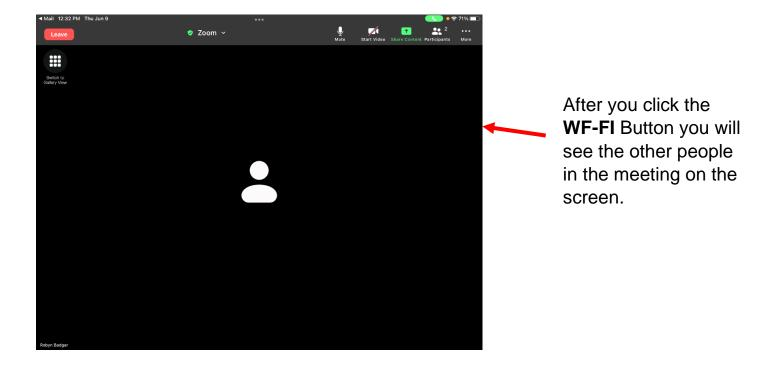
You can also join the zoom meeting by typing in the MEETING ID NUMBER



If you want video, tap **OK** when the app asks for camera access.



Another box will open with, click on **WI-FI** button so you can hear and be heard.



On the top or bottom of the screen, you will see a bar with a number of buttons on it. Here is what some of the main buttons do.

